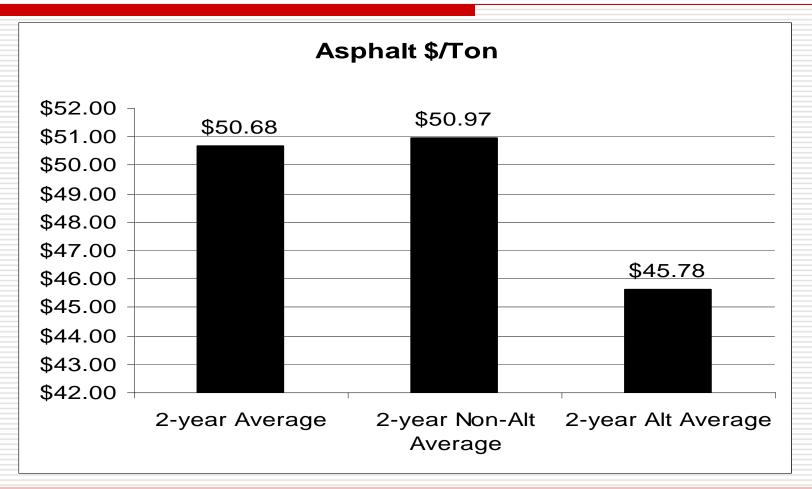
# Alt. Pavement Update for Jobs Thru Jan 2007 with LCCA Factor

- ☐ 63 Alternate Projects to Date (\$830.0 mil)
  - 58 Full Depth (\$780.6 mil)
  - 5 Rehabilitation (\$49.2 mil)
- Full Depth
  - 23 Asphalt Awards (\$314.4 mil)
  - 35 Concrete Awards (\$466.4 mil)
- Rehabilitation
  - 1 Asphalt Award (\$2.6 mil)
  - 4 Concrete Awards (\$46.6 mil)

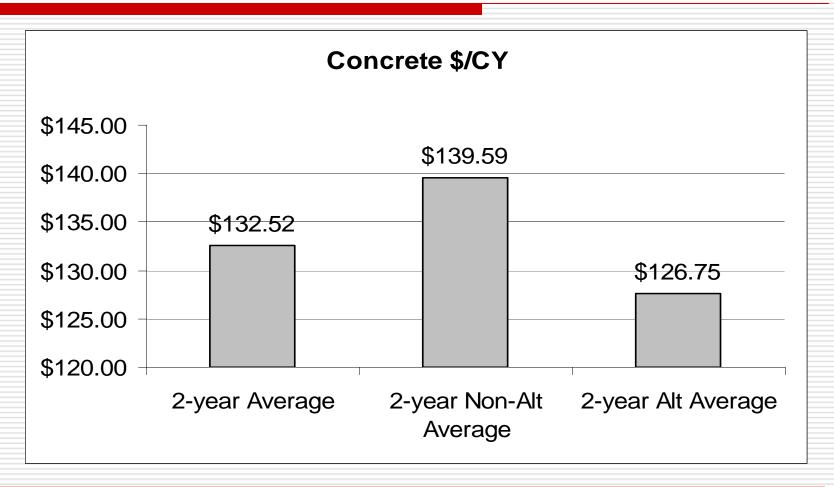


### Results – Over 2 Lane Miles



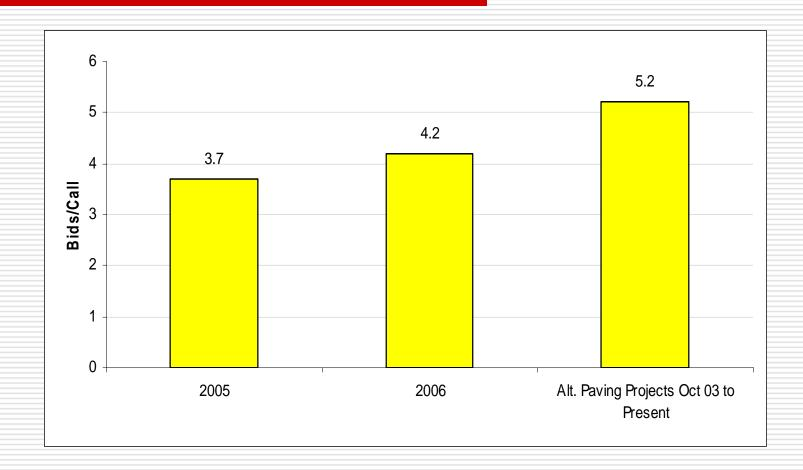


### Results – Over 2 Lane Miles





## **Number of Bidders**





### **Other Facts**

- 2-year Average asphalt price/ton for alternate paving projects is 10.2% below that for nonalternate projects and 9.7% below the 2-year average for all projects
- 2-year Average concrete price/CY for alternate paving projects is 9.2% below that for nonalternate projects and 4.3% below the 2-year average for all projects
- Optional pavement (no LCCA) for projects with less than 2-lane miles is standard where applicable

