Alt. Pavement Update for Jobs Thru May 2007 with LCCA Factor

- □ 71 Alternate Projects to Date (\$930.5 mil)
 - 66 Full Depth (\$881.3 mil)
 - 5 Rehabilitation (\$59.7 mil)
- Full Depth
 - 25 Asphalt Awards (\$327.2 mil)
 - 40 Concrete Awards (\$543.7 mil)
- Rehabilitation
 - 1 Asphalt Award (\$2.6 mil)
 - 5 Concrete Awards (\$57.1 mil)



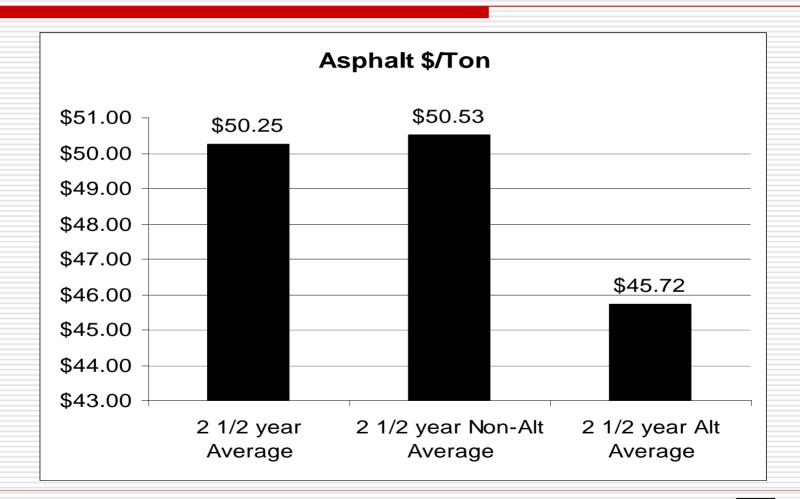
Results – Difference in Low Bids

- Low PC Bids vs. Low AC Bids LCCA Factor not Applied
 - □ PC Total \$455,916,795
 - □ AC Total \$477,887,542
 - Difference \$21,970,747 (4.8%)
 - Low PC Bids vs. Low AC Bids LCCA Factor Applied
 - □ PC Total \$455,916,795
 - □ AC Total \$495,976,242
 - Difference \$40,059,447 (8.8%)

LCCA Factor has Determined Low Bid 2 Times since October 2003.

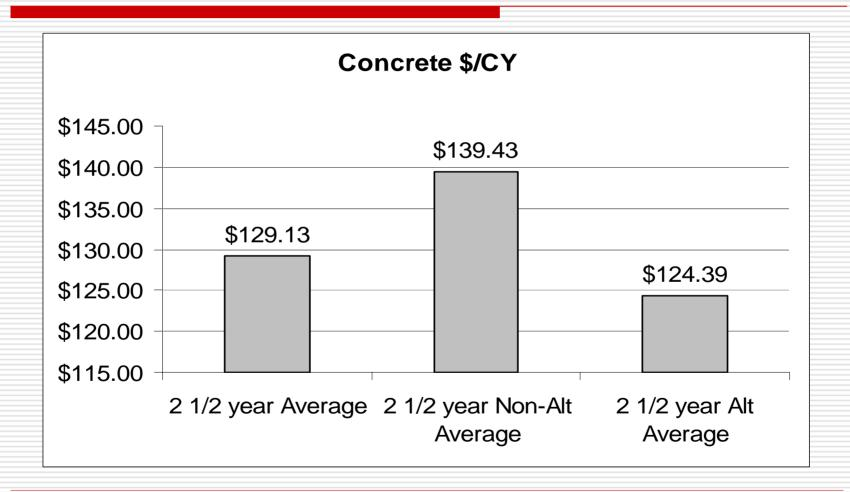


Results – Over 2 Lane Miles



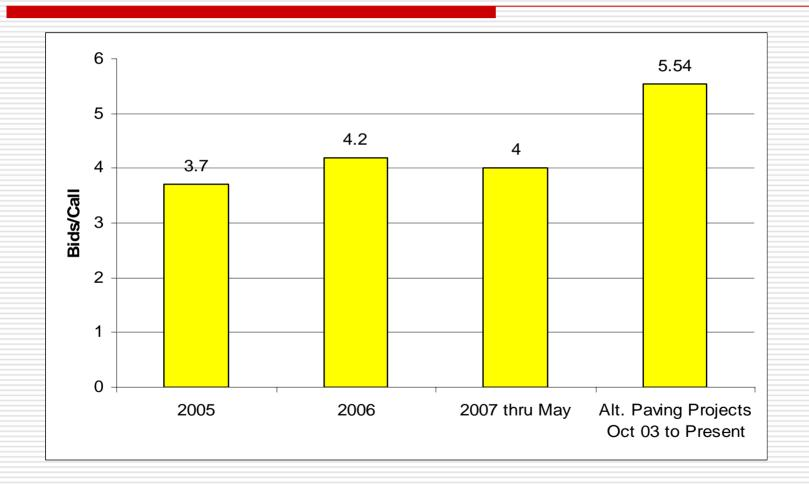


Results – Over 2 Lane Miles





Number of Bidders





Other Facts

- 2 1/2-year Average asphalt price/ton for alternate paving projects is 9.0% below that for nonalternate projects and 9.5% below the 2 1/2-year average for all projects
- 2 1/2-year Average concrete price/CY for alternate paving projects is 10.8% below that for non-alternate projects and 3.7% below the 2 1/2year average for all projects
- Optional pavement (no LCCA) for projects with less than 2-lane miles is standard where applicable

