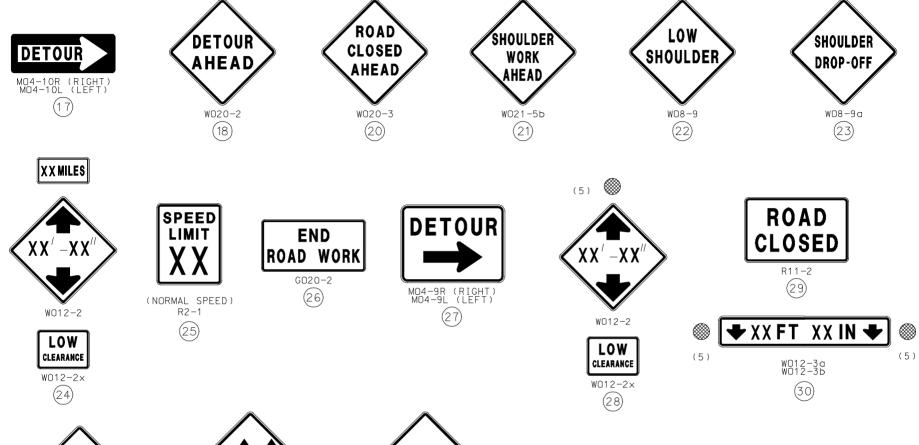


Signs and Devices Legend







(32)



NOTES: (5) TYPE B WARNING LIGHTS FOR DETAILS AND DIMENSIONS, SEE STANDARD PLAN 616.10.

Signs and Devices Legend











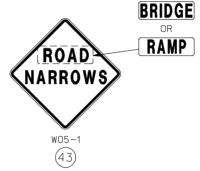


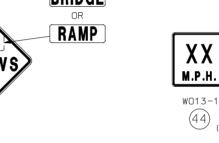


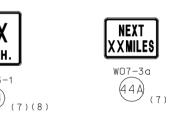








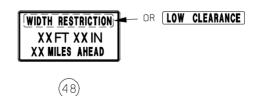












NOTES:

(6) ONLY FOR USE WITH STOP SIGN WHEN CONDITION EXISTS. FOR ONE-WAY OR TWO-WAY STOP, A PLATE IS NOT USED.
(7) ONLY USED IN COMBINATION WITH WARNING SIGN.

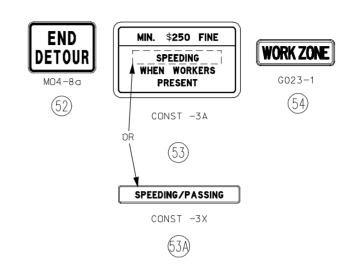
(8) SHOULD BE USED WHEN THE DESIGN SPEED IS LESS

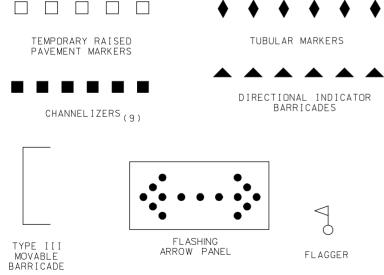
THAN THE POSTED WORK ZONE SPEED. FOR DETAILS AND DIMENSIONS, SEE

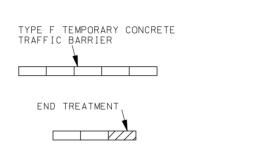
STANDARD PLAN 616.10.

Signs and Devices Legend











CHANGEABLE MESSAGE SIGN (CMS)

NOTES:
(9) CONES ALLOWABLE FOR DAYLIGHT OPERATIONS ONLY.

FOR DETAILS AND DIMENSIONS, SEE STANDARD PLAN 616.10.

Signs and Devices Legend