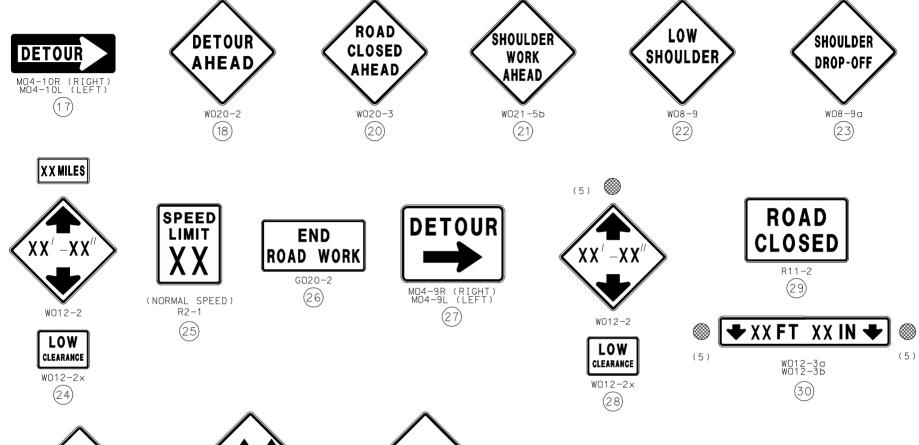


Signs and Devices Legend

Figure 616







(32)



NOTES: (5) TYPE B WARNING LIGHTS FOR DETAILS AND DIMENSIONS, SEE STANDARD PLAN 616.10.

Signs and Devices Legend

Figure 616











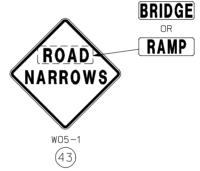


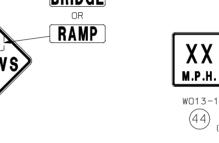










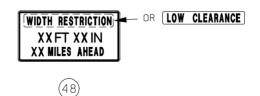












NOTES:

(6) ONLY FOR USE WITH STOP SIGN WHEN CONDITION EXISTS. FOR ONE-WAY OR TWO-WAY STOP, A PLATE IS NOT USED.
(7) ONLY USED IN COMBINATION WITH WARNING SIGN.

(8) SHOULD BE USED WHEN THE DESIGN SPEED IS LESS

THAN THE POSTED WORK ZONE SPEED. FOR DETAILS AND DIMENSIONS, SEE

STANDARD PLAN 616.10.

Signs and Devices Legend

Figure 616

