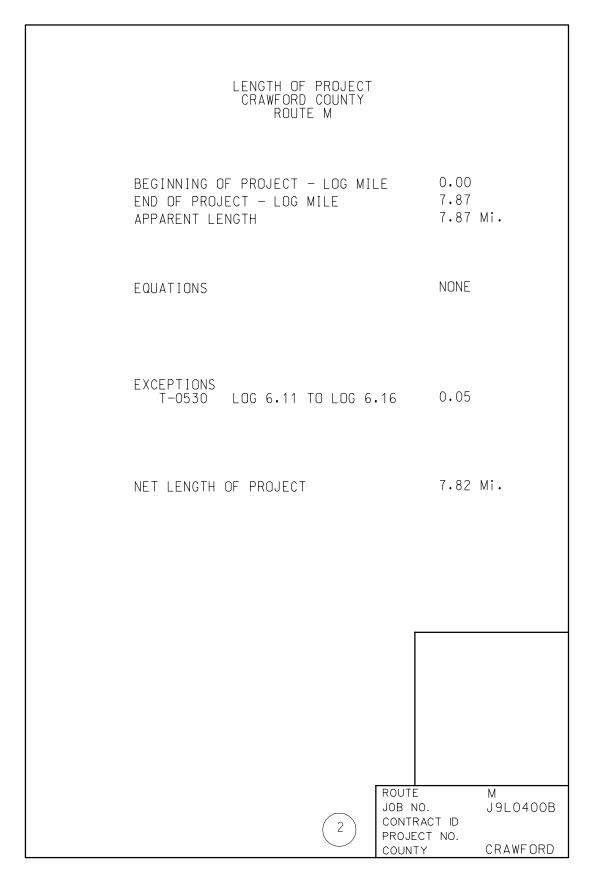
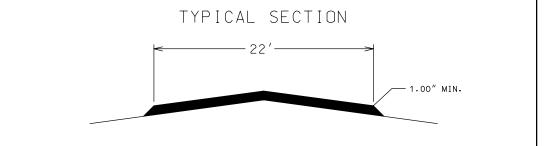


Example of Contract Leveling Course Plans - Title Sheet



Example of Contract Leveling Course Plans - Length of Project Sheet



LEVELING COURSE PLAN QUANTITIES

BEGINNING LOG MILE	ENDING LOG MILE	NET LENGTH MILES	SURFACE WIDTH FEET	PLAN QUANTITIES TONS	ASPHALT BINDER TONS	MINERAL AGGREGATE TONS	TACK COAT GALLONS
0.00	7.87	7.82	22	5582.0	346.1	5236	5050
INTERSECTIONS				32.7	2.0	31	30
IRREGULARITIES				391.0	24.2	367	
TOTALS		7.82		6005.9	372.4	5634	5080

WEDGE NO STEEPER THAN 1"/FT AT ALL APPROACHES (NO DIRECT PAY)

NO CENTER STRIPE SIGNS = 32

RAISED PAVEMENT MARKERS PLACED AT NO DIRECT PAY

CONSTRUCTION SIGNS = 354 SQ. FT.

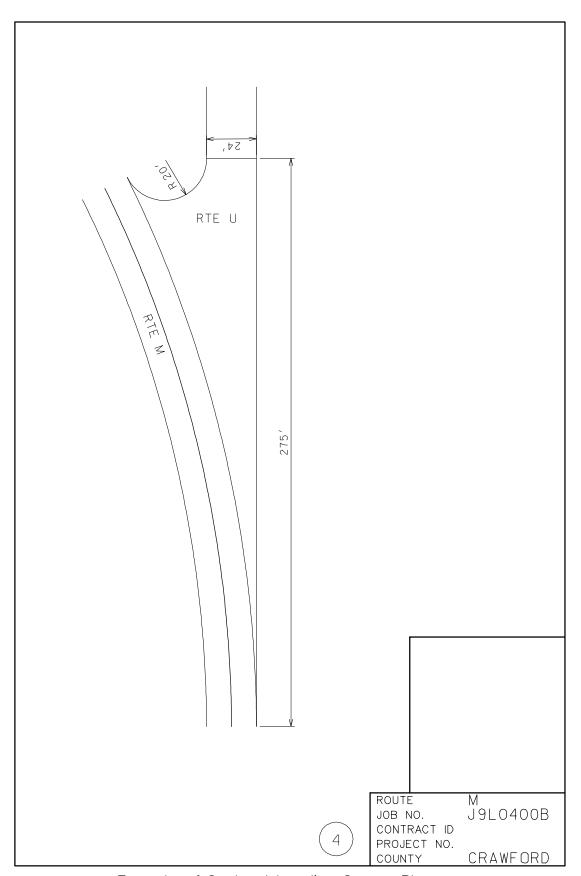
TONS OF MIX PER CUBIC YARD = 1.991
ASPHALT BINDER BASED ON 6.2% BY WEIGHT OF TOTAL MIX
ASPHALT BINDER ESTIMATED AT 0.123 TONS/CY
MINERAL AGGREGATE ESTIMATED AT 1.868 TONS/CY

PLACEMENT - ONE PASS PER LANE

DEPTH TRANSITION - 1"/100 FT

NO S.E. CORRECTION

ROUTE M
JOB NO. J9L0400B
CONTRACT ID
PROJECT NO.
COUNTY CRAWFORD



Example of Contract Leveling Course Plans - Detail Sheet