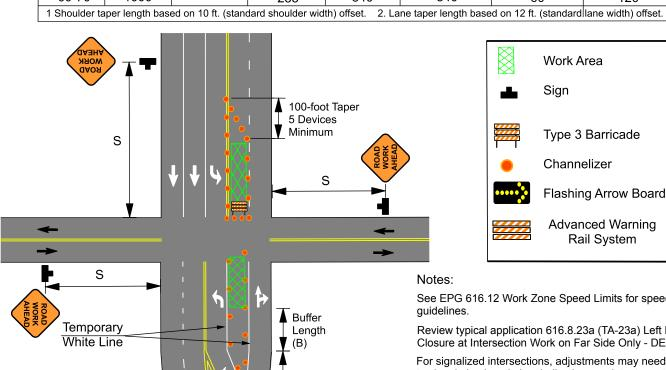
## 616.8.23 (TA-23) Lane Closure of Left Lane on Far Side of Intersection Work on Near or Far Side - DE/CM

SPEED	SIGN SPACING (ft.)		TAPER LENGTH (ft.)		OPTIONAL	CHANNELIZER SPACING (ft.)	
Permanent	Undivided	Divided	Shoulder (1)	Lane (2)	BUFFER	Tapers	Buffer/
Posted	(S)	(S)	(T1) ` ´	(T2)	LENGTH (ft.)		Work Areas
(mph)		, ,	, ,		(B)		
0-35	200	-	70	245	280	35	40
40-45	350	-	150	540	400	40	80
50-55	500	-	185	660	560	50	80
60-70	1000	ı	235	840	840	60	120
4 Charles to an long the board on 40 ft (standard about don width) effect. O Long to an long the board on 40 ft (standard languithth) effect.							



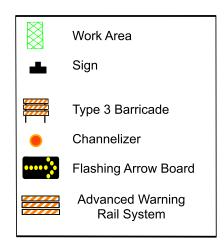
**Temporary** 

Pavement

(Optional)

TA-23

Arrow



See EPG 616.12 Work Zone Speed Limits for speed limit guidelines.

Review typical application 616.8.23a (TA-23a) Left Lane Closure at Intersection Work on Far Side Only - DE/CM.

For signalized intersections, adjustments may need to be made to signal phasing, timing, indications or detector settings.

Remove and/or modify existing pavement marking as needed.

Pavement marking and barricades optional for short term operations.

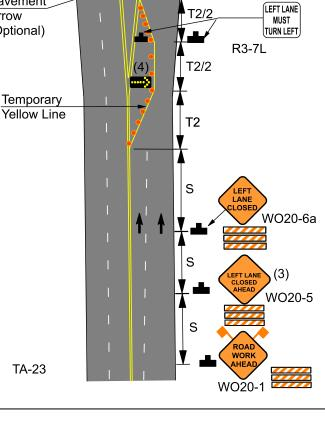
Temporary pavement marking required with long term lane closures.

For short term operation, where it is not feasible to modify pavement marking, a 10-feet device spacing is used where traffic is guided across double yellow lines or other conflicting pavement marking. All other spacing are one-half of the spacing.

- (3) LEFT LANE CLOSED AHEAD sign may be omitted in low speed urban areas where there is not sufficient space for the full sign series.
- (4) The flashing arrow board should be located at the beginning of the merging taper when median width allows this placement.

If rumble strips are used, review 616.6.87 RUMBLE STRIPS.

For long-term operations, refer to EPG 616.6.2.2 Flags and Advance Warning Rail System.



T2/2