

ON NON-DIVIDED HIGHWAYS, PROVIDE SIGNS ONLY ON THE RIGHT SIDE.

APPLICABLE ONLY WHEN LICENSED VEHICLES ARE ENTERING OR CROSSING TRAFFIC WITHOUT THE AID OF A FLAGGER.

SIGN 2 NOT NEEDED IF CROSSING OR ENTRANCE IS LOCATED WITHIN THE LIMITS OF AN ACTIVITY AREA WHERE ANOTHER SIGN (2) IS ALREADY USED.

SEE FIGURE 616.1.2 FOR SIGN SPACING.

SEE FIGURE 616.0.1 SHEET 3 OF 3 FOR TEMPORARY MEDIAN OPENING DETAIL.

Truck Crossing or Entrance

NOTES:

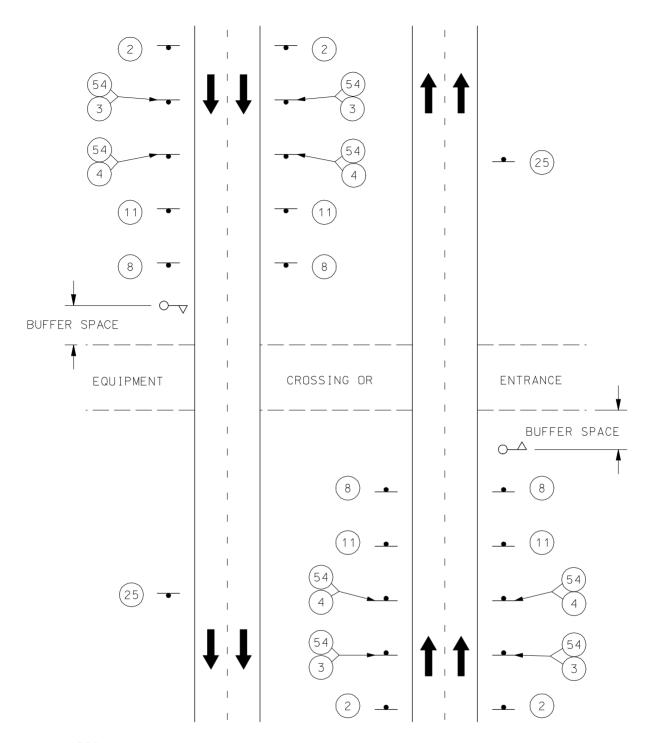
SIGN 2 NOT NEEDED IF CROSSING OR ENTRANCE IS LOCATED WITHIN THE LIMITS OF AN ACTIVITY AREA WHERE ANOTHER SIGN 2 IS ALREADY USED.

SIGNS 3, 4, 25 AND 54 NOT NEEDED IF CROSSING OR ENTRANCE IS LOCATED WITHIN THE LIMITS OF AN ACTIVITY AREA WHERE AN APPROPRIATE SPEED LIMIT, EITHER NORMAL OR REDUCED, IS ESTABLISHED.

SEE FIGURE 616.1.2 FOR SIGN SPACING.

Equipment Crossing or Entrance on Undivided Highway

Equipment Crossing or Entrance on Divided Highway Truck and Equipment Crossing or Entrance



NOTES:

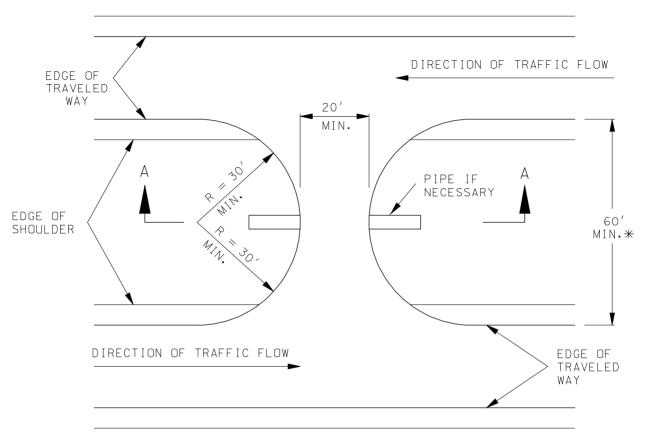
SIGN (2) NOT NEEDED IF ENTRANCE IS LOCATED WITHIN THE LIMITS OF AN ACTIVITY AREA WHERE ANOTHER SIGN (2) IS ALREADY USED.

SIGNS (3), (4), (2) AND (54) NOT NEEDED IF CROSSING OR ENTRANCE IS LOCATED WITHIN THE LIMITS OF AN ACTIVITY AREA WHERE AN APPROPRIATE SPEED LIMIT, EITHER NORMAL OR REDUCED, IS ESTABLISHED.

SEE FIGURE 616.1.2 FOR SIGN SPACING.

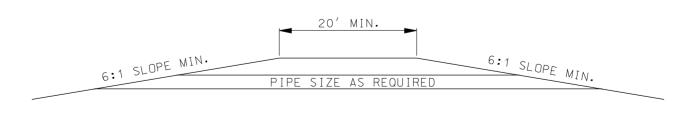
SEE FIGURE 616.0.1 SHEET 3 OF 3 FOR TEMPORARY MEDIAN OPENING DETAIL.

Temporary Median Opening Truck and Equipment Crossing or Entrance



* MINIMUM 70' BEFORE
TRAILERS ARE ALLOWED

PLAN



SECTION A-A